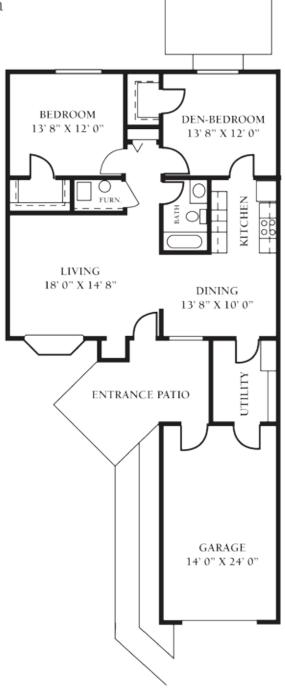
#### Lady Wynn

One Bedroom/ One Bath Approx. 834 sq. ft. BEDROOM **PATIO** 12'0" x 15'6" 12'0" x 12'0" **BATH** 8'0" x 8'6" STORAGE 6'0" x 10'0" UTILITY KITCHEN GARAGE 14'0" x 24'0" LIVING ROOM 12'0" x 17'0" DINING ROOM 9'0" x 10'0" PATIO DRIVE



#### Lady Merle

Two Bedroom/One Bath Approx. 1,106 sq. ft.





#### Lady Ruth

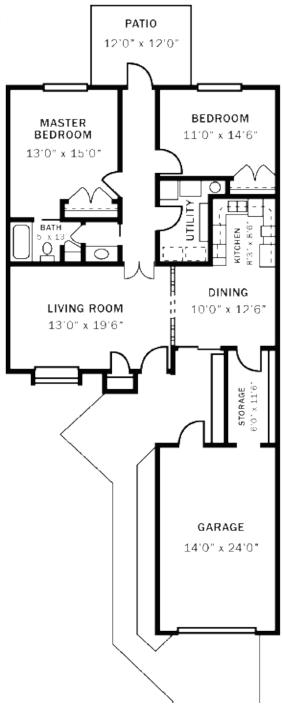
Two Bedroom/Two Bath Approx. 1,106 sq. ft.





#### Sir Thomas

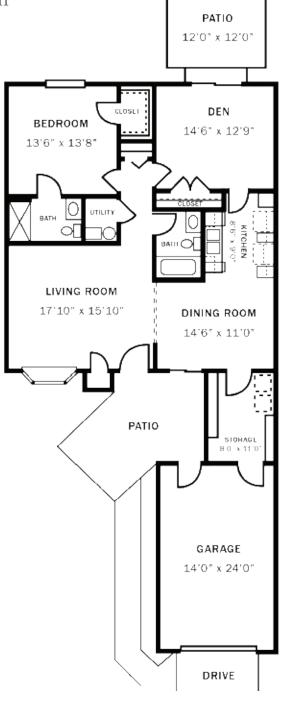
Two Bedroom/One Bath Approx. 1,128 sq. ft.





#### Sir James

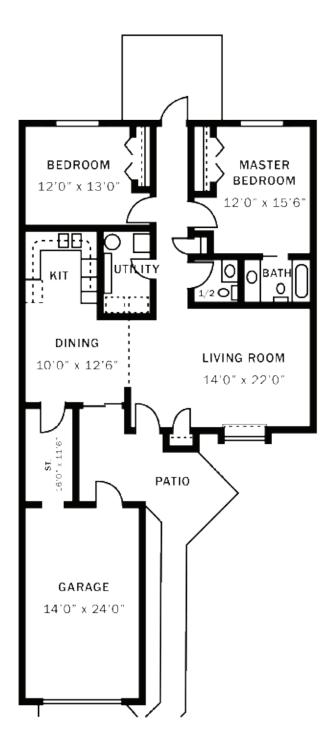
Two Bedroom/Two Bath Approx. 1,230 sq. ft.





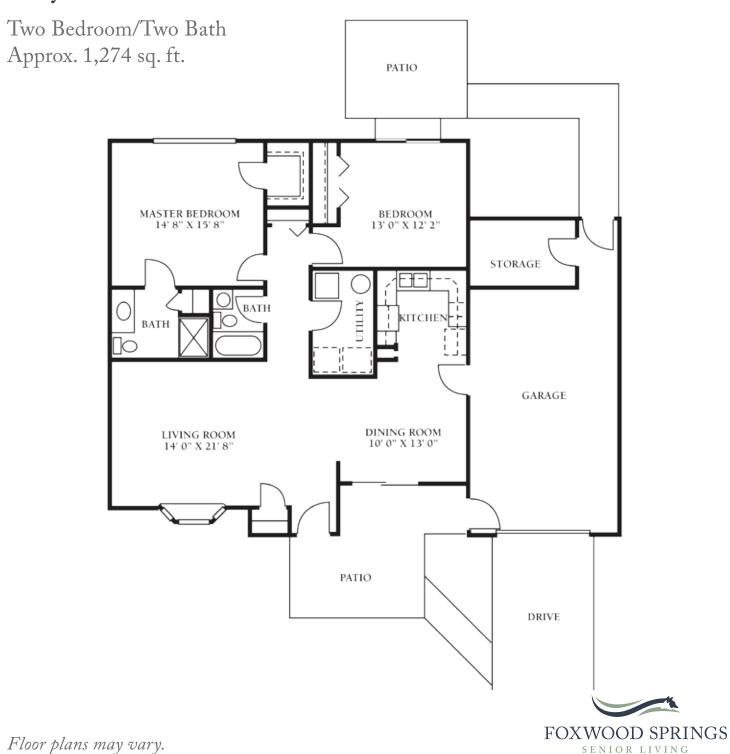
#### Sir Richard

Two Bedroom/ One and a half Bath Approx. 1,258 sq. ft.



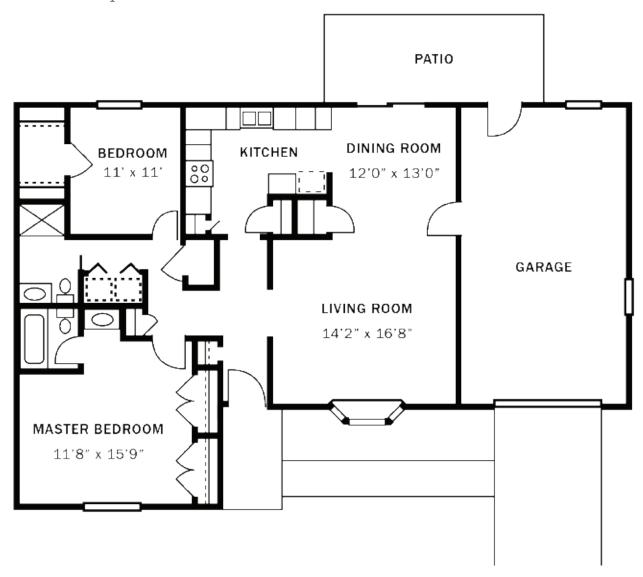


#### Lady Dean



#### Lady Lee

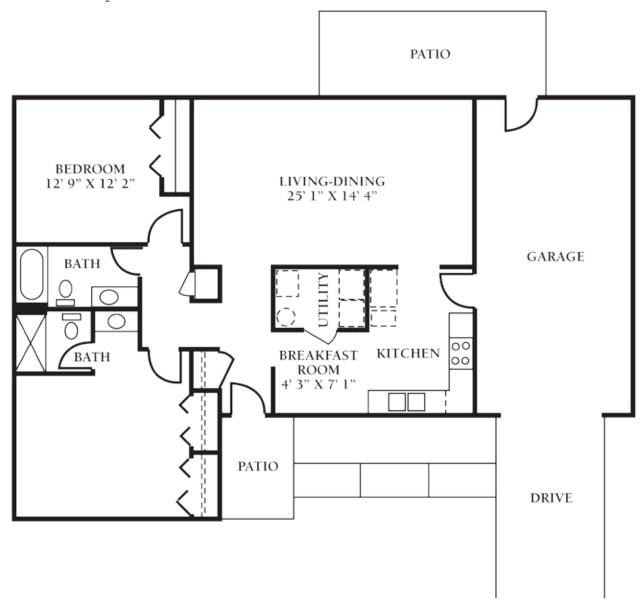
Two Bedroom/Two Bath Approx. 1,302 sq. ft.





#### Sir William

Two Bedroom/Two Bath Approx. 1,330 sq. ft.

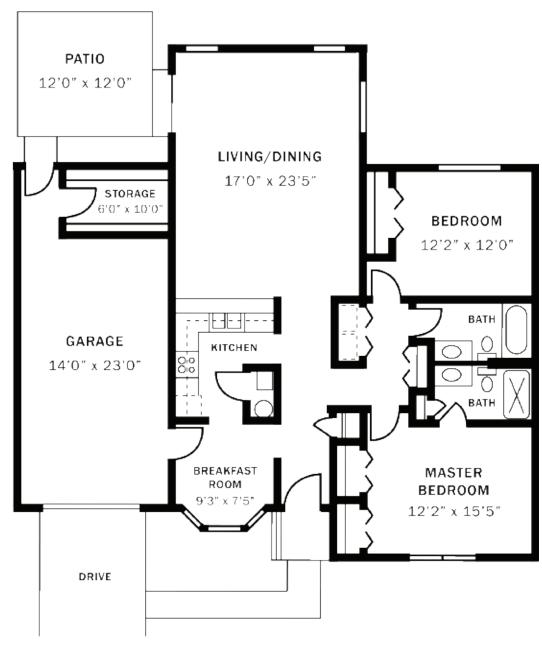




#### Sir Phillip

Two Bedroom/

Two Bath Approx. 1,343 sq. ft.





#### Sir Henry

Two Bedroom/ Two Bath Approx. PATIO 1,434 sq. ft. 12'0" x 12'0" MASTER BEDROOM **BEDROOM** 12'0" x 15'6" 14'0" x 15'6" STORAGE 6'0" x 10'0 KITCHEN 8'6" x 9'0" GARAGE LIVING ROOM 14'0" x 24'0" 14'6" x 24'0" **DINING ROOM** 10'0" x 14'6" **PATIO** DRIVE

